6.1-6.3 Quiz



Draw the front, side, and top views of the solid. (Section 6.1)

1.

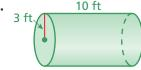


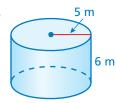


3.

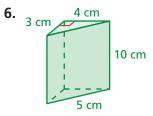


Find the surface area of the cylinder. Round your answer to the nearest tenth. (Section 6.3)

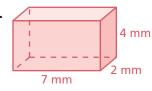





Find the surface area of the prism. (Section 6.2)



7.




8. MAILING TUBE What is the least amount of material needed to make the mailing tube? (Section 6.3)



9. GEOMETRY Consider a prism that has *n* faces. Write an expression that represents the number of lateral faces. (Section 6.2)



- **10. TOMATO PASTE** How much more paper is used for the label of the large can of tomato paste than for the label of the small can? (Section 6.3)
- 11. WOODEN CHEST All the faces of the wooden chest will be painted except for the bottom. Find the area to be painted, in *square inches*. (Section 6.2)



Quiz